

**CINDY GREGG** 

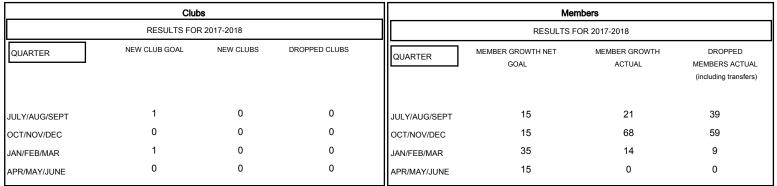
## MONTHLY MEMBERSHIP PROGRESS REPORT

## District 14 A

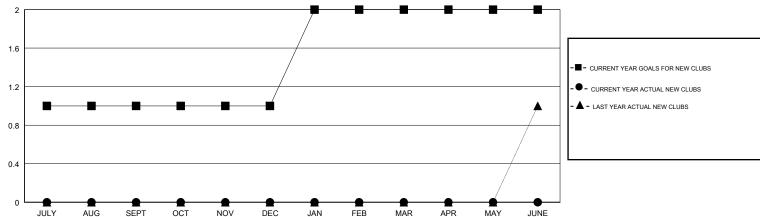
Results as of: 01/31/2018

## LOCATION PENNSYLVANIA

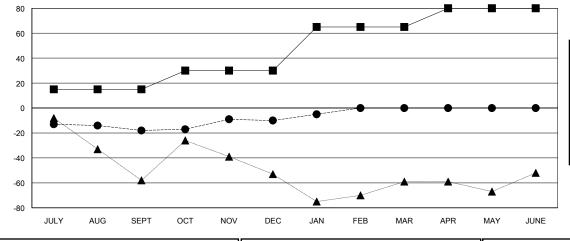
**GMT CA** 











MEMBER GROWTH NET GOAL
 MEMBER GROWTH ACTUAL

- LAST YEAR MEMBERSHIP ACTUAL

DROPPED CLUBS: 0	
DROPPED MEMBERS	
DECEASED	13
CLUB CANCELLED	0
OTHER	94
TOTAL	107

17 CLUBS OF 65 ADDED 1 OR MORE	
NEW MEMBERS	

 GENDER DISTRIBUTION

 MALE
 1,158 (71.97%)

 FEMALE
 451 (28.03%)

 Women Percentage Fiscal Year Goal: 27%

TOTAL FAMILY UNIT MEMBERS

CLICK HERE FOR CUMULATIVE
MEMBERSHIP DATA

FAMILY MEMBERS PAYING HALF
DUES

249

129